

- 1) Clamp Fitting Top Fix and Under desk 2) Grommet Fitting
- 3) Through Desk
- WEEE No: WEE/JD0067TX
- Cable management
- Available colours











Curved

Monitor

Screen size 17''- 30''

Tilt Range +80°~ -80° Swivel Range Screen Rotation VESA Compatible +110°~-110° +360°~ -360°

75x75 & 100x100

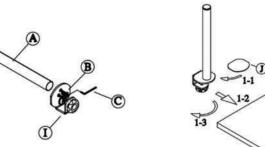
Cable Management

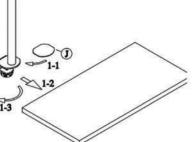
MOUNTING INSTRUCTIONS

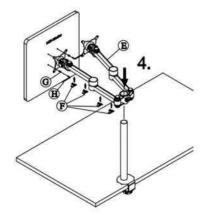


STEP 2

STEP 3












MONITOR ARM

FSA

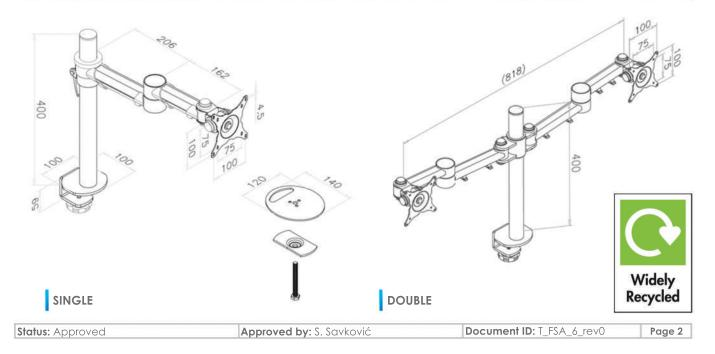
SPECIFICATIONS

Product Category:	Mechanical Clamp Monitor Arm
Rank:	Medium
Material:	Aluminium, Plastic, Steel
Surface Finish:	Powder Coated
Colour:	Matt Black, Matt White and Silver
Box dimensions:	Single: 530 x 180 x 110mm, Double: 620 x 240 x 120mm
Fit Screen size:	Single: 17"-30", Double : 17"-24"
Fit Curved Monitor:	Yes
Weight Capacity (per screen):	Single: 20kg, Double: 13kg per arm
VESA Compatible:	75x75mm, 100x100mm
Tilt Range:	+80° ~ -80°
Swivel Range:	+110° ~ -110°
Screen Rotation:	+360° ~ -360°
Arm Full Extension:	Single: 368 mm, Double: 818 mm
Installation:	Clamp: Top Fix and Under Desk, Grommet, Through Desk
Suggested Desktop Thickness:	Clamp: 10~30mm, Grommet: 10~70mm
Quick Release VESA Plate:	Yes



Available from one to six arms

DIMENSIONS







MONITOR ARM

FSA

TOOL RAIL SPECIFICATIONS

Product Category:	Single Tool Rail
Rank:	Medium
Material:	Steel, Plastic
Surface Finish:	Powder Coated
Colour:	Matt White and Silver
Box dimensions:	370 x 140 x 130mm
Fit Screen size:	27"
Fit Curved Monitor:	Yes
Weight Capacity (per screen):	8kg
VESA Compatible:	75x75mm, 100x100mm
Tilt Range:	+80° ~ -80°
Swivel Range:	+110° ~ -110°
Screen Rotation:	+360° ~ -360°
Arm Full Extension:	520mm
Installation:	Tool Rail
Suggested Desktop Thickness:	N/A
Quick Release VESA Plate:	N/A



Tool rail monitor arm.

TOOL RAIL DIMENSIONS

