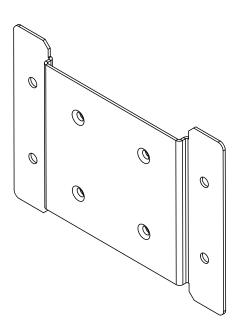
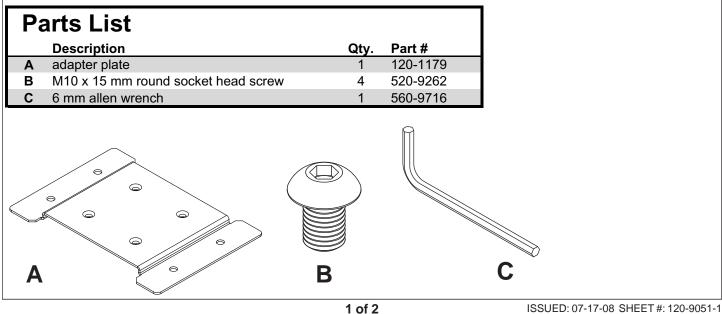


Installation and Assembly: Cart/Stand Adapter for Universal Rotaitional Mount

Models: ACC170



Before you begin, make sure all parts shown are included with your product. Parts may appear slightly different than illustrated.

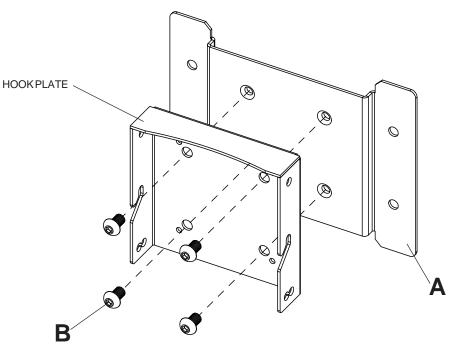


For customer care call 1-800-865-2112 or 708-865-8870.

Attaching Adapter Plate to SR Cart or SS Stand Hook Plate

Align inner holes of adapter plate (A) to inner holes of hook plate.

From rear of hook plate, attach adapter plate (**A**) to hook plate using four M10 x 15 mm screws (**B**) as shown below. Tighten all fasteners with 6 mm allen wrench (**C**).





1

Attach adapter plate (\mathbf{A}) to rotational mount using four M10 x 15 mm screws provided with rotational mount and securely fasten using 6 mm allen wrench (\mathbf{C}) as shown below.

NOTE: Reinstall hook plate to cart or stand according to instructions included with cart or stand.

