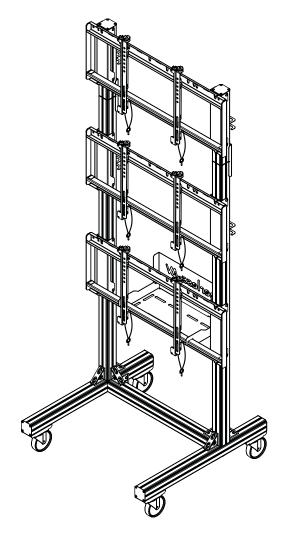


DS-C560-1X3




46" - 60" (117 - 152 cm)



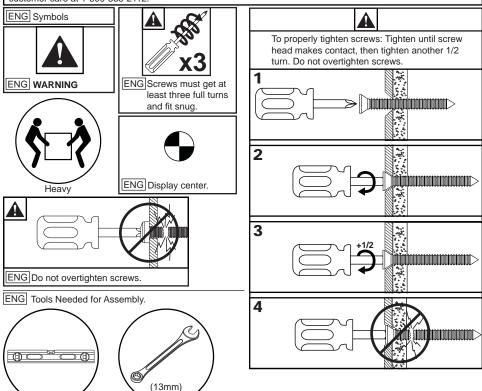






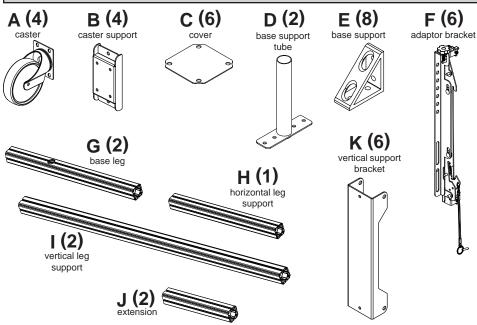
A WARNING

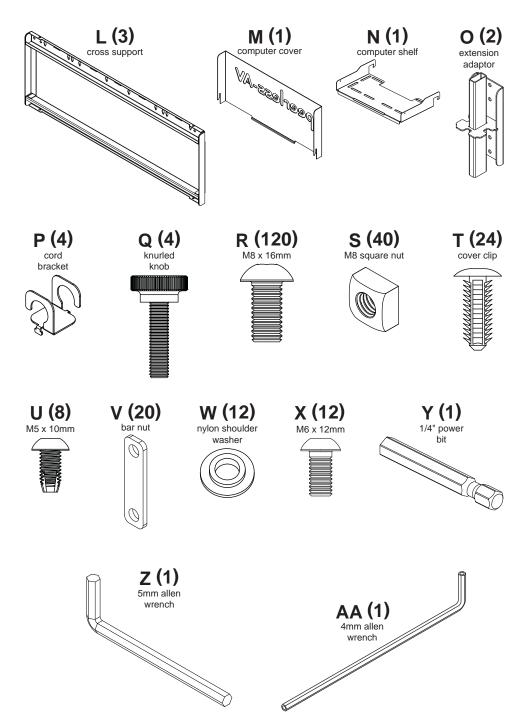
Do not begin to install product until you have read and understood the instructions and warnings contained in this user guide. Always use an assistant or mechanical lifting equipment to safely lift and position equipment. This product must be installed onto flat, hard, level surface to prevent tipping. The cart or stand is not affixed or secured to the floor, and may therefore tip over and/or fall if screen and/or stand is shaken or hit. Displays must be removed before moving cart. Not recommended for use in areas with heavy traffic. This product is intended for indoor use only. Use of this product outdoors could lead to product failure or personal injury. Screws must be tightly secured. Do not overtighten screws or damage can occur and product may fail. Never exceed the Maximum Load Capacity. Be careful not to pinch fingers when operating the mount. For support please call customer care at 1-800-865-2112.

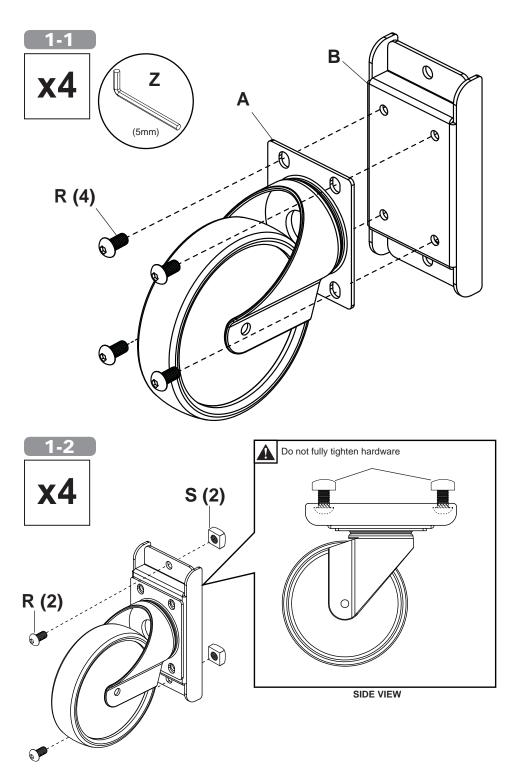


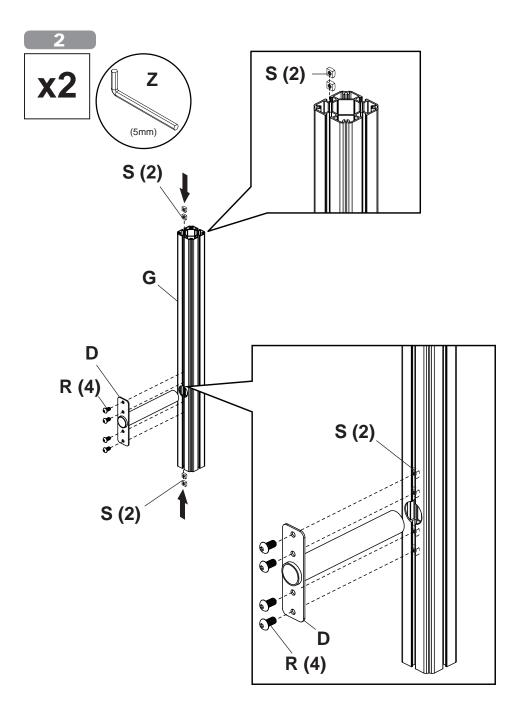
Parts (Before beginning, make sure you have all parts shown below).

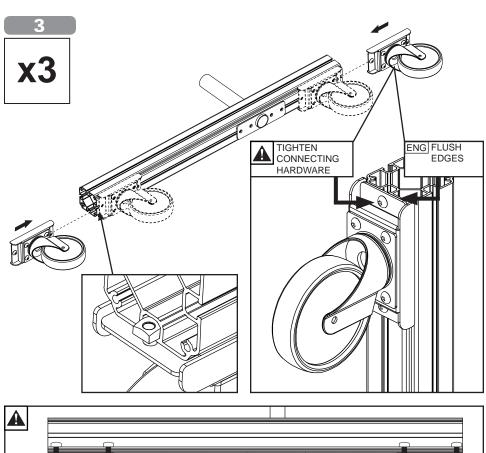
Parts List			
	Description	Qty	Part #
Α	caster, 5" swivel	4	600-0026
В	caster support	4	145-T1799
С	cover	6	145-T1809
D	base support tube	2	145-T1812
Е	base support	8	560-T1261
F	adaptor bracket	6	145-T1792
G	base leg	2	145-T1767
Н	horizontal leg support	1	146-T1340
1	vertical leg support	2	145-T1777
J	extension	2	145-T1778
K	vertical support bracket	6	145-T1806
L	cross support	3	145-T1816
M	computer cover	1	145-T1930
N	computer shelf	1	145-T1931
0	extension adaptor	2	145-T1935
Р	cord bracket	4	146-T1321
Q	knurled knob	4	560-1160
R	M8 x 16mm socket button screw	120	520-9527
S	M8 square nut	40	530-1066
Т	cover clip	24	590-0317
U	M5 x 10mm type-f, socket pin screw	8	520-1164
٧	bar nut	20	146-1319
W	nylon shoulder washer	12	590-2233
Х	M6 x 12mm socket pin screw	12	520-1050
Υ	1/4" power bit	1	560-0263
z	5mm allen wrench	1	560-9640
AA	4mm allen wrench	1	560-9646

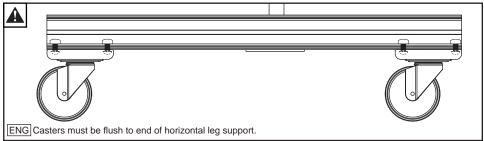


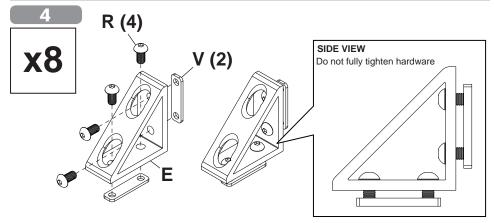


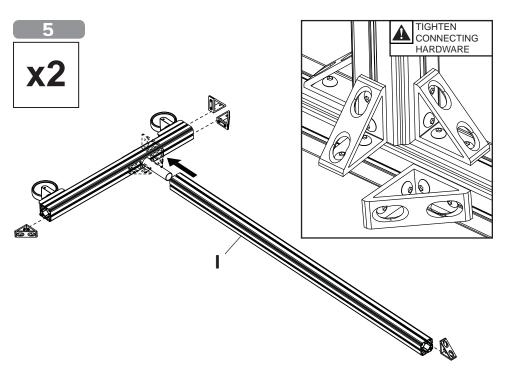


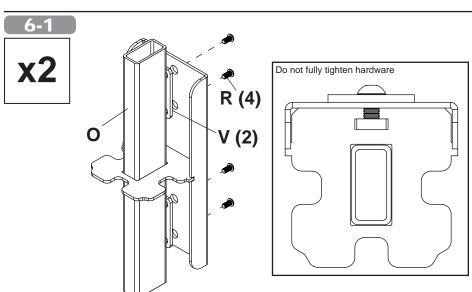


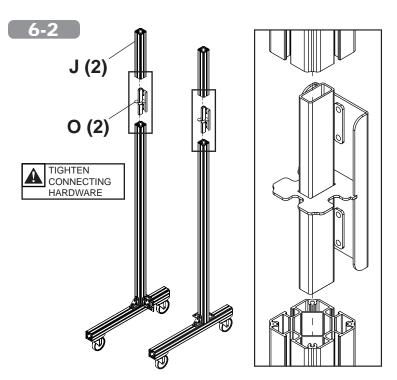


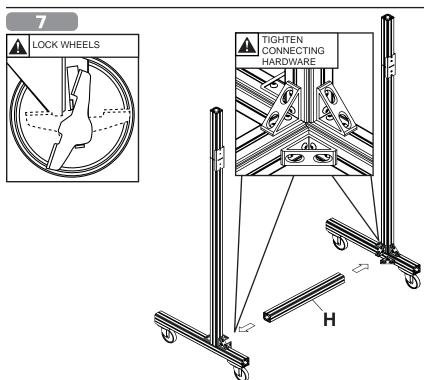


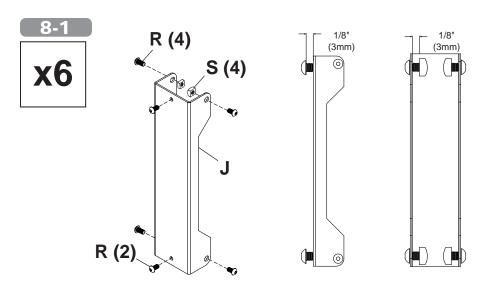


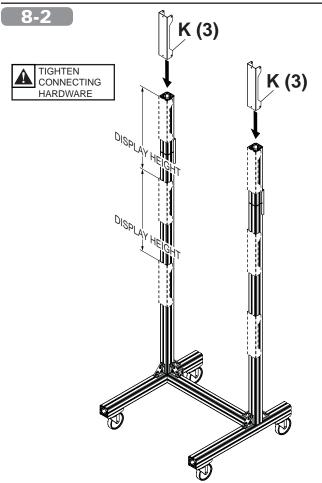




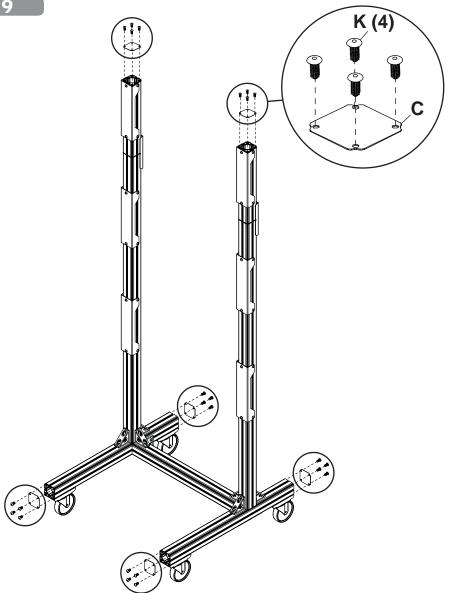


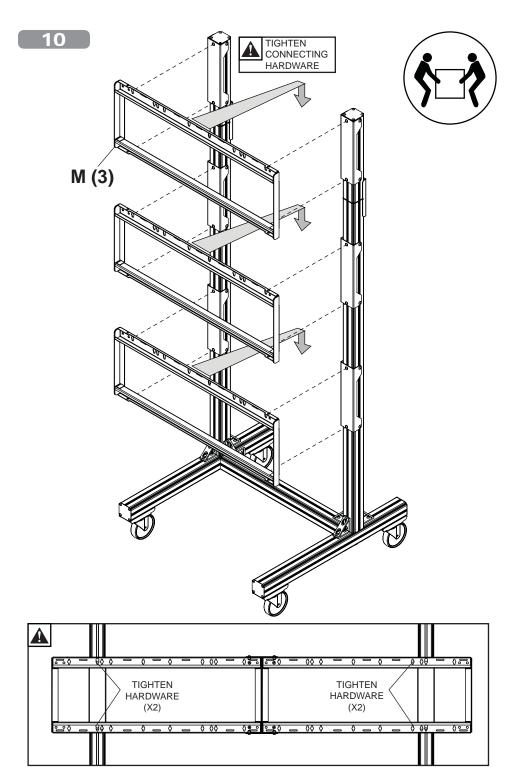




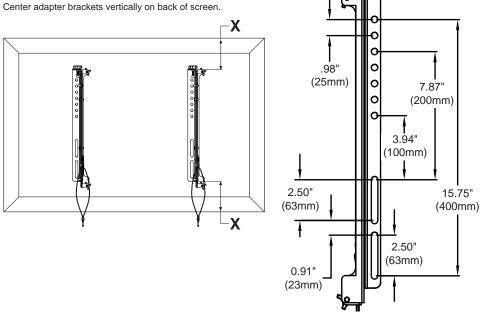


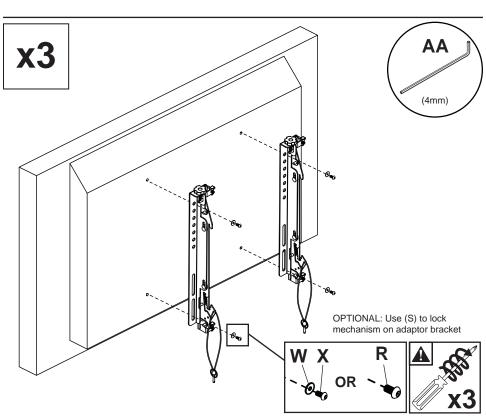


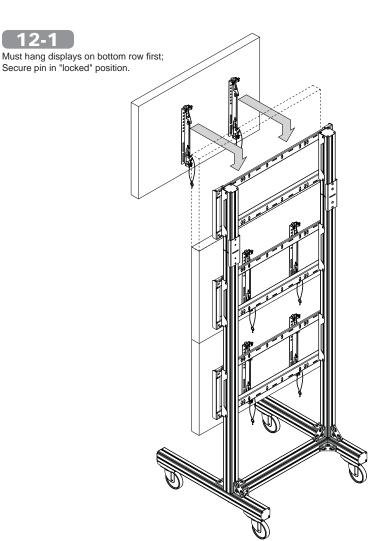




Cross supports must center on vertical leg supports.

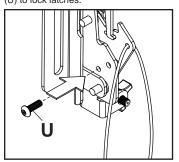




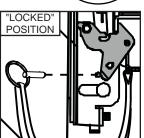


12-2

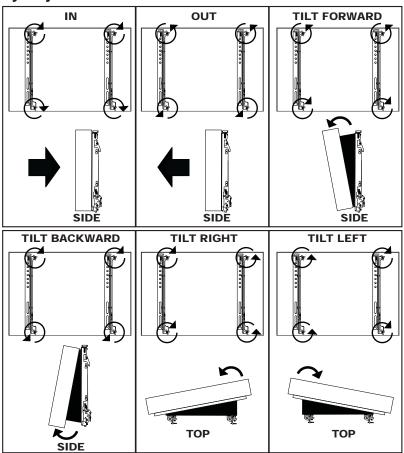
OPTIONAL: Insert M5 x 10mm type-F socket pin screws (U) to lock latches.

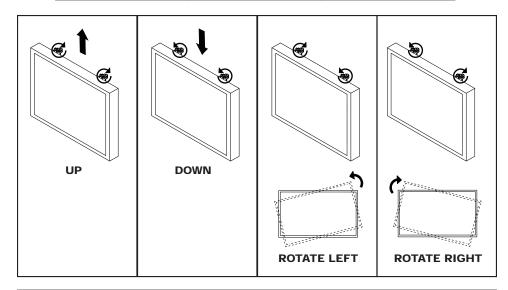


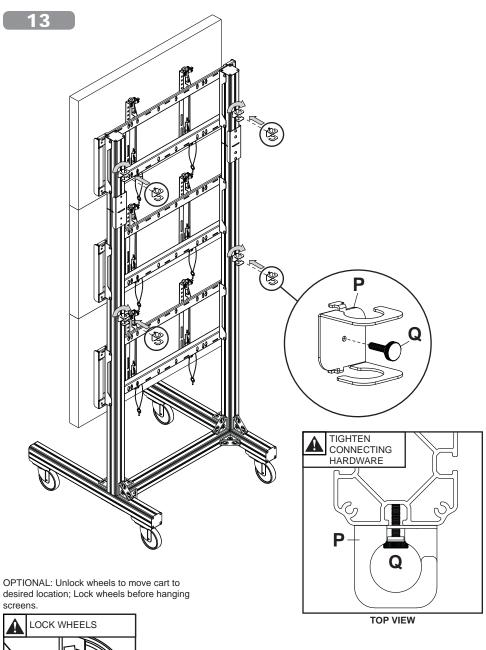


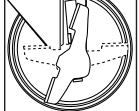


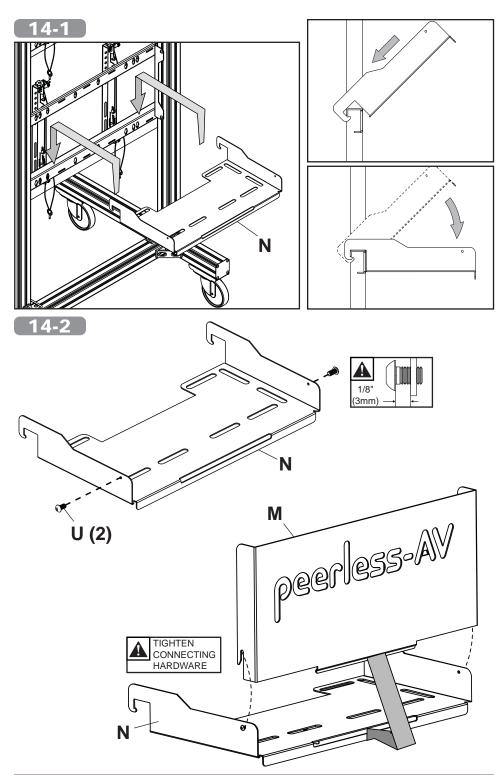
Display Adjustment



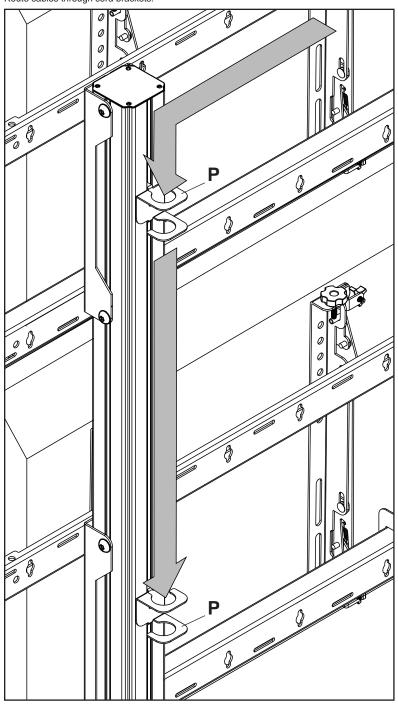




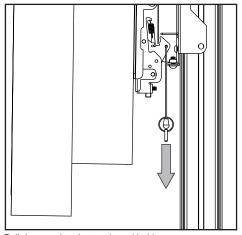




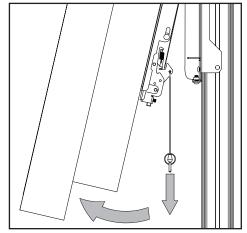
Route cables through cord brackets.



16 Display Removal



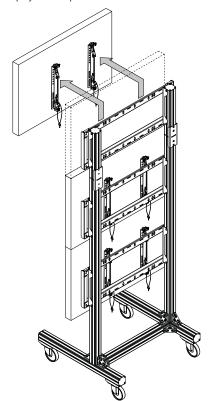
Pull down on bracket cords and hold.

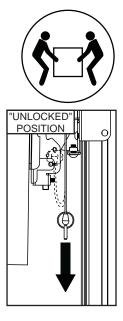


Swing screen away from cart and lift to remove.

17

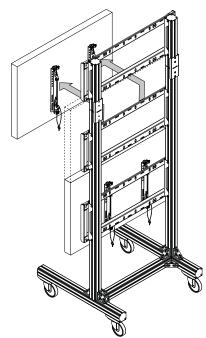
Remove displays from top row first.



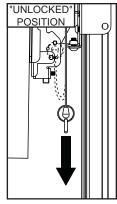


18

Repeat step 16 to remove displays from middle row second.

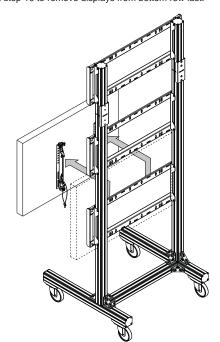




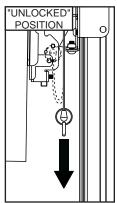



19

Repeat step 16 to remove displays from bottom row last.









LIMITED FIVE-YEAR WARRANTY

Peerless Industries, Inc. ("Peerless") warrants to original end-users of Peerless® products will be free from defects in material and workmanship, under normal use, for a period of five years from the date of purchase by the original end-user (but in no case longer than six years after the date of the product's manufacture). At its option, Peerless will repair or replace, or refund the purchase price of, any product which fails to conform with this warranty.

In no event shall the duration of any implied warranty of merchantability or fitness for a particular purpose be longer than the period of the applicable express warranty set forth above. Some states do not allow limitations on how long a implied warranty lasts, so the above limitation may not apply to you.

This warranty does not cover damage caused by (a) service or repairs by the customer or a person who is not authorized for such service or repairs by Peerless, (b) the failure to utilize proper packing when returning the product, (c) incorrect installation or the failure to follow Peerless' instructions or warnings when installing, using or storing the product, or (d) misuse or accident, in transit or otherwise, including in cases of third party actions and force majeure.

In no event shall Peerless be liable for incidental or consequential damages or damages arising from the theft of any product, whether or not secured by a security device which may be included with the Peerless® product. Some states do not allow the exclusion or limitation of incidental or consequential damages, so the above limitation or exclusion may not apply to you.

This warranty is in lieu of all other warranties, expressed or implied, and is the sole remedy with respect to product defects. No dealer, distributor, installer or other person is authorized to modify or extend this Limited Warranty or impose any obligation on Peerless in connection with the sale of any Peerless® product.

This warranty gives specific legal rights, and you may also have other rights which vary from state to state.



Peerless-AV 2300 White Oak Circle Aurora, IL 60502 Email: tech@peerlessmounts.com Ph: (800) 865-2112 Fax: (800) 359-6500 www.peerless-av.com

© 2015, Peerless Industries, Inc.

Peerless-AV Europe Unit 3 Watford Interchange, Colonial Way, Watford, Herts, WD24 4WP, United Kingdom Customer Care 44 (0) 1923 200 100 www.peerless-av.com

© 2015, Peerless Industries, Inc.

Peerless-AV de Mexico Ave de las Industrias 413 Parque Industrial Escobedo Escobedo N.L Mexico 66050 Servicio al Cliente 01-800-849-65-77 www.peerless-av.com

© 2015, Peerless Industries, Inc.