

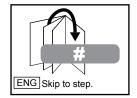


### **▲** WARNING

ENG - Do not begin to install product until you have read and understood the instructions and warnings contained in this user guide. This product is designed to be installed on wood stud, solid concrete or cinder block walls. Hardware is included for wood stud, solid concrete and cinder block installation. Before installing make sure the supporting surface will support the combined load of the equipment and hardware. Screws must be tightly secured. Do not overtighten screws or damage can occur and product may fail. Never exceed the Maximum Load Capacity. Always use an assistant or mechanical lifting equipment to safely lift and position equipment. This product is intended for indoor use only. Use of this product outdoors could lead to product failure or personal injury. To reduce the risk of electric shock or fire, do not expose product to water or moisture. Be sure power cord is routed so that it will not be tripped on, stepped on, or pinched by heavy items. Avoid overloading electrical outlets or extension cords. Always disconnect the power cord from the power outlet when installing, servicing, or not using the product for an extended period of time. Do not block ventilation slots or fan exhaust on product. Blocking airflow could damage product. Arrange product to allow air to flow freely around product. Keep product away from direct sunlight or any source of heat. For support please call 800-4-SIGNAGE.

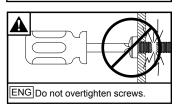


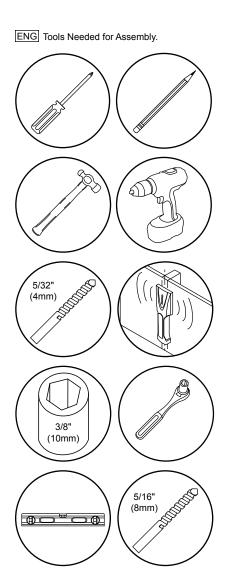


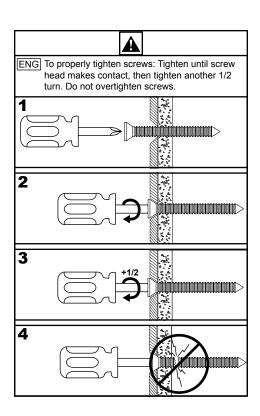




ENG Screws must get at least three full turns and fit snug.



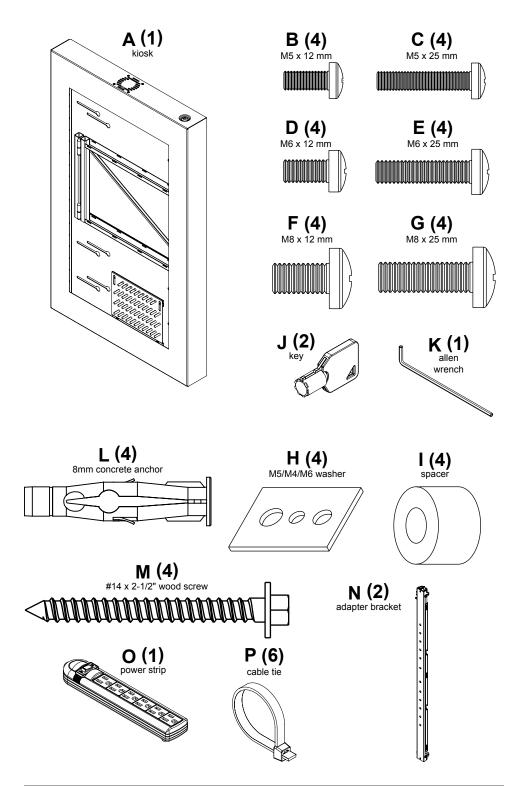




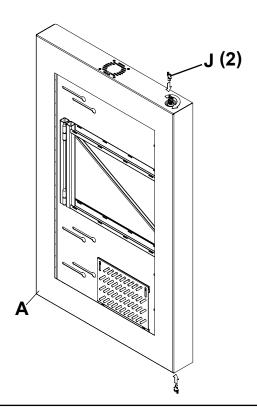
ENG Parts (Before beginning, make sure you have all parts shown below).

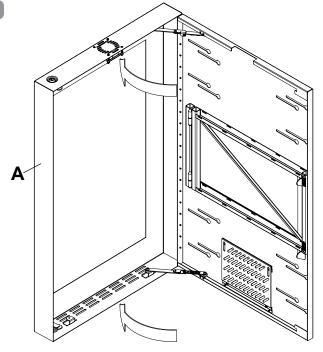
Parts List		KIP640 KIP640-S	KIP642 KIP642-S	KIP643 KIP643-S	KIP646 KIP646-S	KIP647 KIP647-S	
	Description	Qty	Part #	Part #	Part#	Part #	Part #
Α	kiosk BLK	1	150-P1706	150-P1707	150-P1658	150-P1702	150-P1703
	kiosk SLV		150-4706	150-4707	150-4658	150-4702	150-4703
В	M5 x 12mm pan phl screw	4	520-1027	520-1027	520-1027	520-1027	520-1027
С	M5 X 25mm pan phl screw	4	520-9543	520-9543	520-9543	520-9543	520-9543
D	M6 x 12mm pan phl screw	4	520-1128	520-1128	520-1128	520-1128	520-1128
Е	M6 x 25mm pan phl screw	4	520-1208	520-1208	520-1208	520-1208	520-1208
F	M8 x 12mm pan phl screw	4	520-9571	520-9571	520-9571	520-9571	520-9571
G	M8 x 25mm pan phl screw	4	520-1031	520-1031	520-1031	520-1031	520-1031
Н	M5/M4/M6 multi washer	4	580-1398	580-1398	580-1398	580-1398	580-1398
1	1/4"spacer	4	540-1059	540-1059	540-1059	540-1059	540-1059
J	key	2	565-0049A	565-0049A	565-0049A	565-0049A	565-0049A
K	4mm allen wrench	1	560-9646	560-9646	560-9646	560-9646	560-9646
L	8mm concrete anchor	4	590-0320	590-0320	590-0320	590-0320	590-0320
M	#14 x 2.5" wood screw	4	5S1-015-C03	5S1-015-C03	5S1-015-C03	5S1-015-C03	5S1-015-C03
N	adaptor bracket	2	150-T1689	150-T1689	150-T1689	150-T1689	150-T1689
0	power strip	1	600-0370	600-0370	600-0370	600-0370	600-0370
Р	cable tie	6	560-1756	560-1756	560-1756	560-1756	560-1756

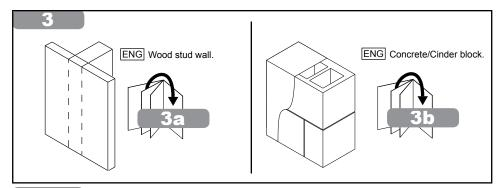
Parts List			KIP648 KIP648-S	KIP649 KIP649-S	KIP655 KIP655-S
	Description	Qty	Part #	Part #	Part#
Α	kiosk BLK	1	150-P1704	150-P1815	150-P1705
	kiosk SLV		150-4704	150-4815	150-4705
В	M5 x 12mm pan phl screw	4	520-1027	520-1027	520-1027
С	M5 X 25mm pan phl screw	4	520-9543	520-9543	520-9543
D	M6 x 12mm pan phl screw	4	520-1128	520-1128	520-1128
Е	M6 x 25mm pan phl screw	4	520-1208	520-1208	520-1208
F	M8 x 12mm pan phl screw	4	520-9571	520-9571	520-9571
G	M8 x 25mm pan phl screw	4	520-1031	520-1031	520-1031
Н	M5/M4/M6 multi washer	4	580-1398	580-1398	580-1398
ı	1/4"spacer	4	540-1059	540-1059	540-1059
J	key	2	565-0049A	565-0049A	565-0049A
K	4mm allen wrench	1	560-9646	560-9646	560-9646
L	8mm concrete anchor	4	590-0320	590-0320	590-0320
М	#14 x 2.5" wood screw	4	5S1-015-C03	5S1-015-C03	5S1-015-C03
N	adaptor bracket	2	150-T1689	150-T1689	150-T1689
0	power strip	1	600-0370	600-0370	600-0370
Р	cable tie	6	560-1756	560-1756	560-1756



ENG This page intentionally left blank.



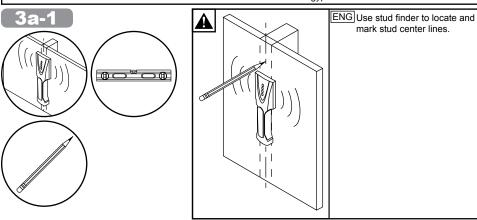




3a

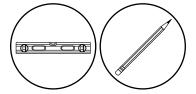
# **A WARNING**

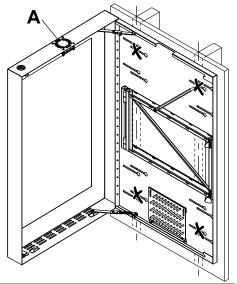
ENG - When installing Peerless wall mounts on a wood stud wall covered with gypsum board (drywall), verify that the wood studs are a minimum of  $2" \times 4"$  nominal size. Do not install over gypsum board thicker than 5/8".

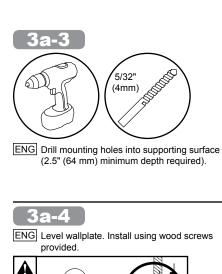


3a-2

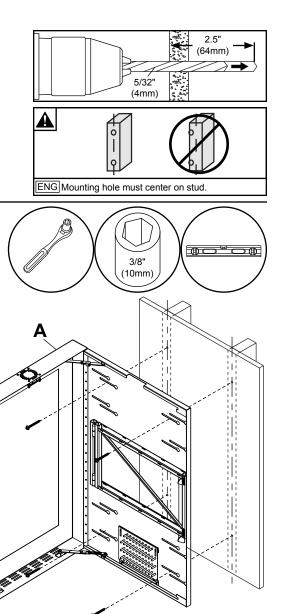
ENG Level wallplate. Mark mounting holes on stud center lines.







ENG Maximum 80 in. • lb (9 N.M.).

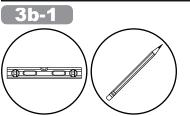




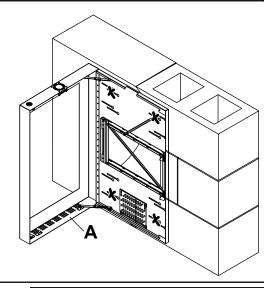
M (4)

# **A WARNING**

ENG - When installing Peerless wall mounts on a concrete wall, the wall must be at least 8" thick with a minimum compressive strength of 2000 psi. When installing Peerless wall mounts on a cinder block wall, the cinder blocks must meet ASTM C-90 specifications and have a minimum nominal width of 8". Do not drill into mortar joints! Be sure to mount in a solid part of the block, generally 1" (25 mm) minimum from the side of the block. It is suggested that a standard electric drill on slow setting is used to drill the hole instead of a hammer drill to avoid breaking out the back of the hole when entering a void or cavity. Never attach concrete expansion anchors to concrete or cinder block covered with plaster, drywall or other finishing material.

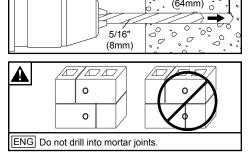


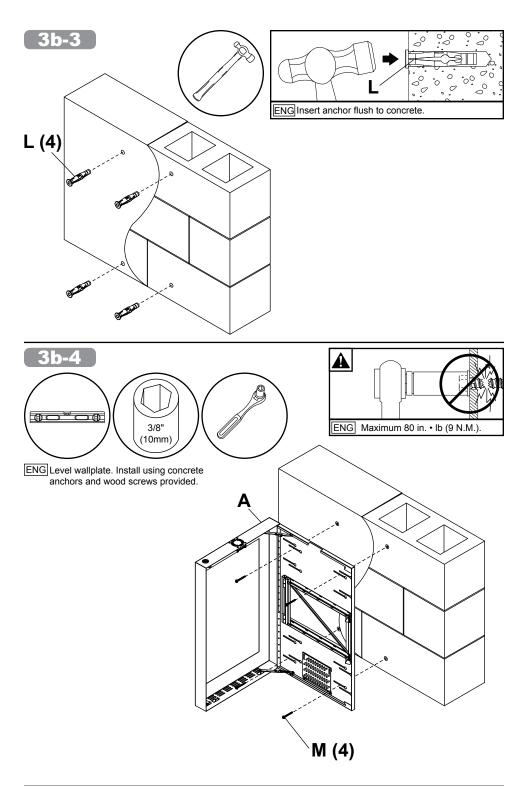
ENG Level wallplate. Mark mounting holes.



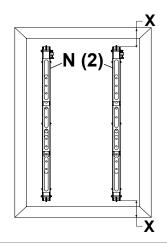


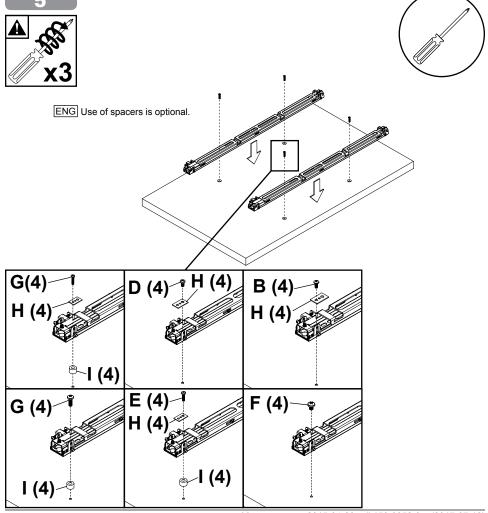
ENG Drill mounting holes into supporting surface (2.5" (64 mm) minimum depth required).

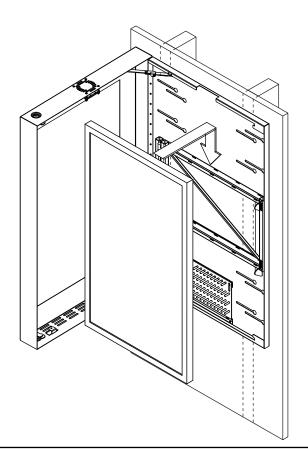




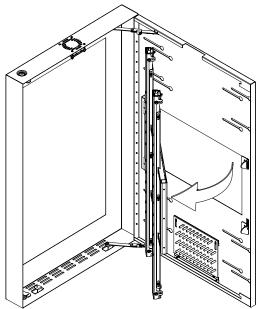
ENG Center adapter brackets vertically on back of screen.

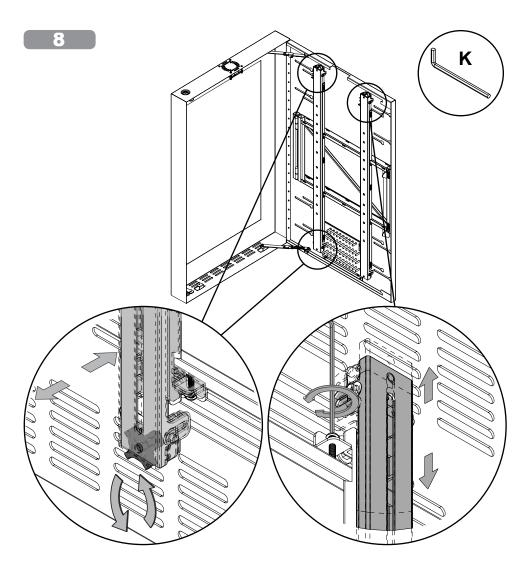


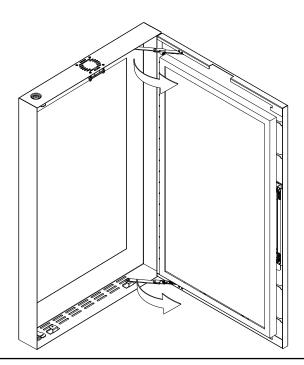




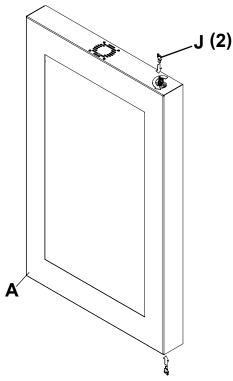
ENG Note: Mounting Arm swings out to access adapter brackets and behind display







10



KIP640, KIP640-S, KIP642, KIP642-S, KIP643, KIP643-S, KIP646, KIP646-S, KIP647, KIP647-S, KIP648, KIP648-S, KIP649-S, KIP655-S

### I IMITED FIVE-YEAR WARRANTY

Peerless Industries, Inc. ("Peerless") warrants to original end-users of Peerless® products will be free from defects in material and workmanship, under normal use, for a period of five years from the date of purchase by the original end-user (but in no case longer than six years after the date of the product's manufacture). At its option, Peerless will repair or replace, or refund the purchase price of, any product which fails to conform with this warranty.

In no event shall the duration of any implied warranty of merchantability or fitness for a particular purpose be longer than the period of the applicable express warranty set forth above. Some states do not allow limitations on how long a implied warranty lasts, so the above limitation may not apply to you.

This warranty does not cover damage caused by (a) service or repairs by the customer or a person who is not authorized for such service or repairs by Peerless, (b) the failure to utilize proper packing when returning the product, (c) incorrect installation or the failure to follow Peerless' instructions or warnings when installing, using or storing the product, or (d) misuse or accident, in transit or otherwise, including in cases of third party actions and force majeure.

In no event shall Peerless be liable for incidental or consequential damages or damages arising from the theft of any product, whether or not secured by a security device which may be included with the Peerless® product. Some states do not allow the exclusion or limitation of incidental or consequential damages, so the above limitation or exclusion may not apply to you.

This warranty is in lieu of all other warranties, expressed or implied, and is the sole remedy with respect to product defects. No dealer, distributor, installer or other person is authorized to modify or extend this Limited Warranty or impose any obligation on Peerless in connection with the sale of any Peerless® product.

This warranty gives specific legal rights, and you may also have other rights which vary from state to state.

Patent Pending



Peerless-AV 2300 White Oak Circle Aurora, IL 60502 Email: tech@peerlessmour

Ph: (800) 865-2112
Fax: (800) 359-6500
www.peerless-av.com

Peerless-AV Europe

Unit 3 Watford Interchange, Colonial Way, Watford, Herts, WD24 4WP, United Kingdom Customer Care 44 (0) 1923 200 100 www.peerless-av.com

© 2017, Peerless Industries, Inc.

Peerless-AV de Mexico

Ave de las Industrias 413 Parque Industrial Escobedo Escobedo N.L Mexico 66062 Servicio al Cliente 01-800-849-65-77 www.peerless-av.com

© 2017, Peerless Industries, Inc.