




Installation Instructions **MODEL:**

W-2UC Dual Insert Dual USB Charger

WP-2UC Wall Plate Device Dual USB Charger





SAFETY WARNING

Disconnect the unit from the power supply before opening and servicing

For the latest information on our products and a list of Kramer distributors, visit our Web site where updates to this user manual may be found.

We welcome your questions, comments, and feedback.

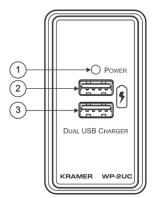
www.KramerAV.com info@KramerAV.com

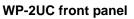
Introduction

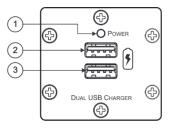
Congratulations on purchasing your Kramer dual USB charger with two USB connectors for charging devices (such as iOS and Android devices) that is available as: **W-2UC**, a dual insert and as **WP-2UC**, a standard, one gang US size insert.

Get to know your W-2UC

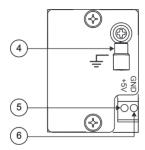
W-2UC front panel







W-2UC and WP-2UC rear panel



#	Feature	Function
1	Power LED	Lights when the unit receives power
2	Top USB Connector	Connect to a device for charging
3	Lower USB Connector	Connect to a device for charging
4	Grounding Screw	Connect to grounding wire
5	Power Supply 2-pin Terminal Block	Connect +5V to +5V
6	Connector	Connect GND to GND

For optimal performance, use the recommended Kramer cables available at www.kramerav.com/product/W-2UC.

Using third-party cables may cause damage!

Mounting W-2UC

i

To mount a Kramer insert or connector module:

- 1. Place the Kramer insert over the opening.
- 2. Insert the four screws (two on each side) to fix the Kramer insert in place and tighten them.

Mounting WP-2UC

The **WP-2UC** standard size, one gang US insert can be fitted into a standard US market-available design frame.

Grounding Dual Insert Dual USB Charger

The grounding screw is used to earth the chassis of the unit to the ground of the building to help prevent static electricity from impacting on the performance of the unit.



Technical Specifications

PORTS:	2 USB connectors	
POWER CONSUMPTION:	5V DC, 4A	
OPERATING TEMPERATURE:	0° to +40°C (32° to 104°F)	
STORAGE TEMPERATURE:	-40° to +70°C (-40° to 158°F)	
HUMIDITY:	10% to 90%, RHL non-condensing	
INCLUDED ACCESSORIES:	Power supply	
WEIGHT:	0.14kg (0.31lbs) approx.	
Specifications are subject to change without notice at www.kramerav.com		